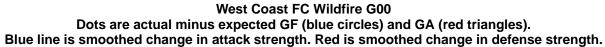
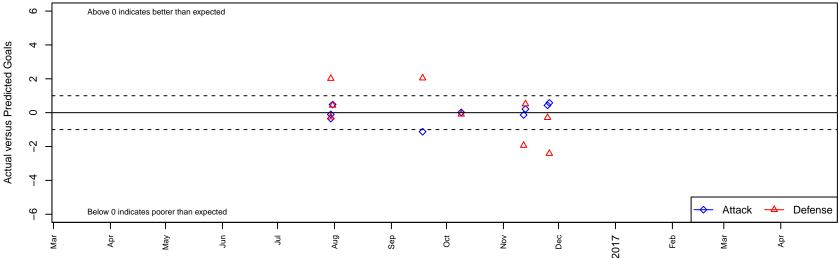
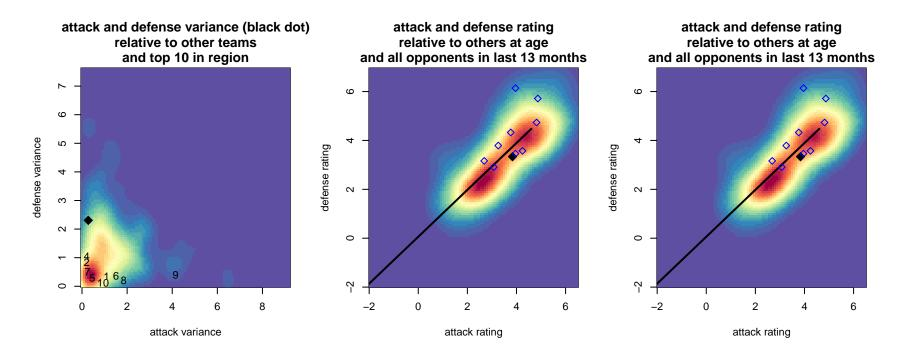
## West Coast FC Wildfire G00

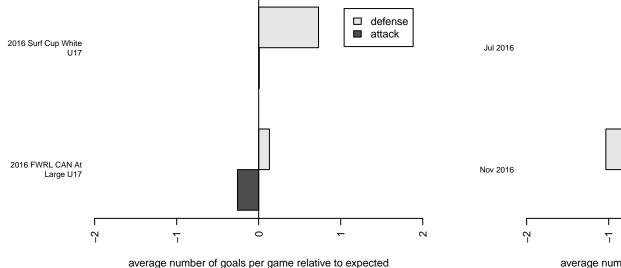
alt names used:Venues played:, CANWEST COAST SOCCER WEST COAST WILD2016 Surf Cup White U17G00 total strength=1835WEST COAST SOCCER WILDFIRE (CAN)2016 FWRL CAN At Large U17attack=46.44 defense=28.09WEST COAST SOCCER WEST COAST WILD2016 Surf College Showcase Black U17fall league = NorCal NPL 00 NPL 1 EastWEST COAST SOCCER WEST COAST WILD2016 Surf College Showcase Black U17



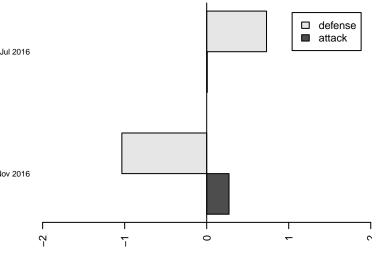




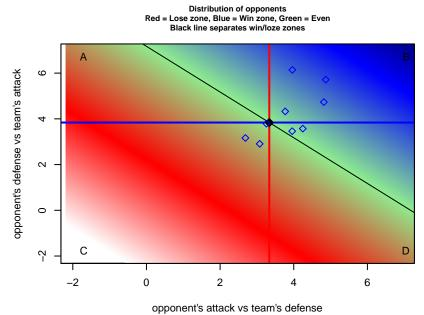
## Performance relative to 13 month average



## Performance relative to 13 month average



average number of goals per game relative to expected



lot. A=Neither has attack advantage, B=Opponent has both attack and defense advantage, C=Opponent has both attack and defense disadvantage, D=Both have

date	home		away		venue	pred.home	pred.away
2016-11-26	West Coast FC Wildfire G00	1	WA Rush G00	6	2016 Surf College Showcase Black U17	0.42	3.58
2016-11-25	Pride SC Predators G00	1	West Coast FC Wildfire G00	3	2016 Surf College Showcase Black U17	0.70	2.57
2016-11-13	West Coast FC Wildfire G00	2	Los Gatos United Yellow G00	0	2016 FWRL CAN At Large U17	1.79	0.51
2016-11-12	La Morinda United Navy G00	6	West Coast FC Wildfire G00	0	2016 FWRL CAN At Large U17	4.06	0.14
2016-10-09	Tottenham Hotspur East Bay Blue G00	1	West Coast FC Wildfire G00	1	2016 FWRL CAN At Large U17	0.91	0.99
2016-09-18	West Coast FC Wildfire G00	0	West Coast FC Whiplash G00	0	2016 FWRL CAN At Large U17	1.12	2.04
2016-07-31	LA Galaxy Conejo Valley White G00	1	West Coast FC Wildfire G00	1	2016 Surf Cup White U17	1.43	0.52
2016-07-30	West Coast FC Wildfire G00	1	GS Surf B G00	0	2016 Surf Cup White U17	1.35	2.02
2016-07-30	Leahi Premier G00	2	West Coast FC Wildfire G00	0	2016 Surf Cup White U17	1.74	0.10